

CMP: ₹29.00 February 01, 2016

### **Stock Details**

BSE code	536737
BSE ID	ACFSL
Face value (₹)	10.00
No of shares (m)	9.8
Market cap (₹ m)	283.6
30 days avg. daily vol (No)	10,440
Free float (₹m)	102.1

## Stock performance (%)

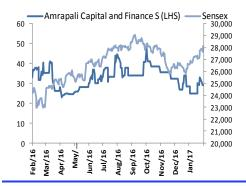
	1M	3M	12M
Absolute	1.8%	-18.3%	-19.4%
Rel. to Sensex	-3.9%	-19.3%	-32.8%

### Shareholding Pattern\* (%)

Promoters	Public	Others
59.32%	40.68%	

<sup>\*</sup>As of September 2016

### **Relative Chart**



Source: Bloomberg

## Annual result review - September 2016

Amrapali Capital and Finance Services Ltd. reported a 69.4% YoY decline in total income to ₹51.5 million in FY16 from ₹168.6 million in FY15.

EBITDA margins however improved substantially in FY16, reaching 53.2% from 8.8% in FY15.

The company reported a net profit of  $\ge$  6.46 million or  $\ge$  0.66 per share for FY16 compared to a net profit of  $\ge$  2.54 million or  $\ge$  0.26 per share in the prior fiscal year.

Table1: Key Financials\*

(Y/e March)	FY'14	FY'15	FY'16
Total Income	63.42	168.62	51.52
YoY Growth (%)	NA	165.9%	-69.4%
EBITDA	13.39	14.92	27.41
EBITDA Margin	21.1%	8.8%	53.2%
Dep. & Amor	2.79	4.06	3.50
EBIT	10.60	10.86	23.91
Interest	6.97	8.56	13.79
PBT	3.63	2.30	10.12
TAX	1.12	0.24	3.66
Net Profit	2.51	2.54	6.46
Net Profit Margin	4.0%	1.5%	12.5%
EPS (₹)	0.26	0.26	0.66

Source: Company, Karvy Investment Advisory

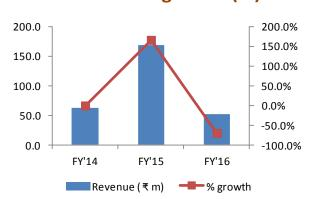


<sup>\*</sup>All figures are in ₹ millions except per share data

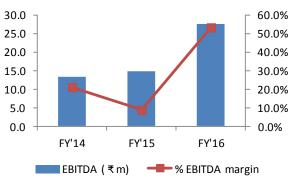


## **Financial Snapshot**

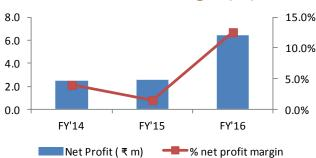
## Revenue growth (%)



# **EBITDA** margin (%)



## **Net Profit Margin (%)**



## **Earnings Per Share**



Source: Karvy Investment Advisory

## **DISCLAIMER**

Karvy Investment Advisory Services Ltd (KIASL), an entity of the Karvy Group, has taken utmost care to ensure accuracy and objectivity while writing this report based on publicly available information or from sources considered reliable. However, neither the accuracy nor completeness of information contained in this report is guaranteed. Opinions expressed herein are our current opinions as on the date of this report. Nothing in this report can be construed as either investment or any other advice or any solicitation, whatsoever. The subscriber/user assumes the entire risk of any use made of this report or data herein. KIASL specifically states that it or any of its entities or employees do not have any financial liabilities whatsoever to the subscribers / users of this report. This report is for personal information of the authorized recipient in India only. This report or any part of it should not be reproduced or redistributed or communicated directly or indirectly in any form to any other person or published or copied for any purpose.

### DISCLOSURE

Please refer to our detailed disclaimer mentioned on the last page of the initial report on this company.

#### PUBLISHED BY

KIASL is a part of the Karvy Group, a premier integrated financial services provider. We offer a wide array of investment advisory services including Comprehensive Financial Planning, Wealth Review and Investment Strategy services, Equity Review and Investment Strategy, Mutual Fund Review and Investment Strategy, Wealth Advice Package, and Wealth Planning for Retired Individuals.

Head Office: 46, Avenue 4, Street No.1, Banjara Hills, Hyderabad, 500034, Telangana, India. Tel: +91-40-23312454 |www.karvy.com|

